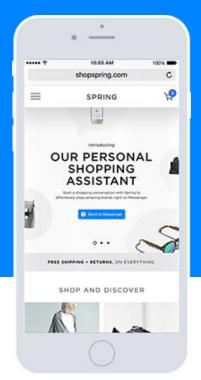
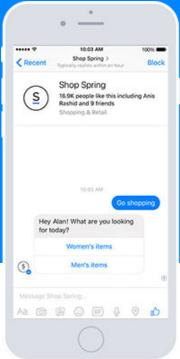
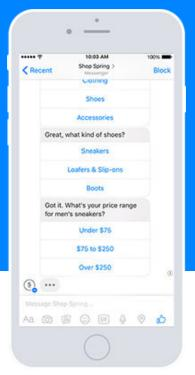
EVERYTHING YOU NEED TO KNOW ABOUT MESSENGER CHATBOTS

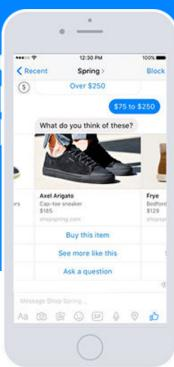
The Do's & Don'ts

Recommendations on ways you can get discovered, introduce your experience and create engaging interactions on Messenger.









Whether using a bot or implementing live messaging, it's important to define the experience you want to create for yourself and the people you're interacting with on Messenger. Before any messages get sent, take the time to:

PLAN

Do you want to design around utility, delight or a mixture of both?

Understanding your strategy and what you want to accomplish will help you create the best experience.

2

STRATEGIZE

What actions do you want people to take? Are there multiple tasks you want them to complete? How are those tasks completed outside of Messenger? Determine all paths they can take when creating your bot...

3

EVOLVE

Once people complete your tasks, what are some ways you can keep the interaction going? Consider how you can expand your capabilities to grow your experience and extend your lifecycle.

Focus on doing a couple things really well; doing too much creates confusion and dilutes your experience.

The Do's & Don'ts





GREET THEM KINDLY



BE THEIR FRIEND



"GET STARTED"



SHARE BASICS



SHORT. AND SIMPLE.



QUALITY IMAGES



BE TRANSPARENT





Don't treat your Greeting like an instructional





Don't forget everything works together. The









conversation entirely or block your activity.

An All-In-One Messenger Bot Builder